GREEN COUNTRY TECHNOLOGY CENTER PROFILE

1100 North Loop 56
P.O. Box 1217
Okmulgee, Oklahoma 74447-1217
(918) 758-0840

Mr. Danne Spurlock, Superintendent

www.gctcok.com

Oklahoma's CareerTech Districts: Green Country Technology Center

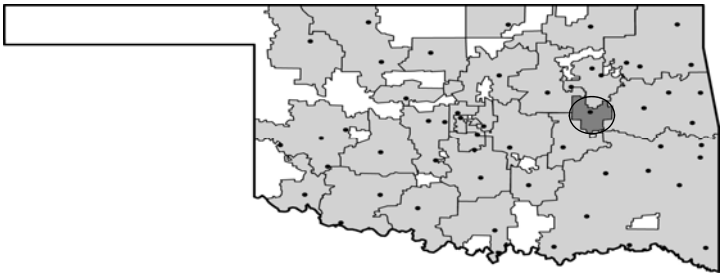

DISTRICT OVERVIEW

Demographic Data [3] (FY 11)	Technology Center District Enrollment	Technology Centers Statewide Average
Caucasian	69.7%	73.9%
African American	11.2%	7.0%
Asian	0.3%	1.2%
Hispanic	1.4%	7.2%
American Indian	17.5%	10.6%
Highest Educational Level for Adults Age 25+		
College Degree	29.0%	25.6%
H.S. Diploma w/o College Degree	68.3%	69.4%
Less than 12th Grade Education	2.7%	5.0%
Economically Disadvantaged Full-Time Secondary Students	0.0%	35.4%

Cost Per Student[2] (FY 11)	Technology Center District	Statewide
Average Cost Per FTE Enrollment in Career Majors	$4,508	$8,178
Average Cost Per Enrollment in Bus. & Industry Programs	$142	$134

Total Enrollment (FY 11) [3]

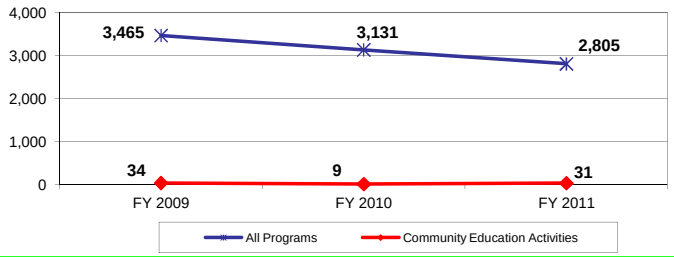

District Population & Partner Schools [1 & 3]

District population is 37,693 based on 2010 census data. School districts served include Beggs, Dewar, Henryetta, Morris, Okmulgee, Preston, Schulter, Twin Hills and Wilson.

Financial Data [2] (FY 11)	Technology Center District	Technology Center %	Statewide %
REVENUE			
General Fund Revenue			
Revenue			
Local Funds	$1,880,531	59.1%	66.8%
Local Ad Valorem	$1,483,190	78.9%	84.3%
Adult Tuition	$317,831	16.9%	9.9%
Local Other	$79,510	4.2%	5.7%
State Funds	$1,302,399	40.9%	26.3%
Federal Funds	$0	0.0%	6.9%
Total General Fund Revenue	$3,182,930	100%	100.0%
Building Fund Revenue			
Total Local Revenue	$293,144	0.0%	
Local Taxes	$293,144	0.0%	
Local Other Sources	$0	0.0%	
State	$149	0.0%	
Federal	$0	0.0%	
Total Building Fund Revenue	$293,293	100%	
TOTAL REVENUE:			**$3,476,223**
General and Building Fund Expenditures			
Classroom Activity & Instructional Support	$1,640,970	61.8%	61.7%
Guidance & Counseling	$85,238	3.2%	5.2%
General Administration	$172,842	6.5%	2.5%
General Support	$174,589	6.6%	12.8%
Student Transportation	$151,065	5.7%	2.9%
Operation of Plant	$411,378	15.5%	14.5%
Other Services	$17,855	0.7%	0.4%
Subtotal:	**$2,653,937**	**100.0%**	**100.0%**
Additional Expenditures			
Capital Outlay	$926,689		
Student Financial Aid	$0		
Other Expenditures	$72,997		
Subtotal:	$999,686		
TOTAL EXPENDITURES:			**$3,653,623**

Definitions of all terms can be found in the glossary at the beginning of this document.

Data provided by the following sources:

[1] Office of Accountability, State of Oklahoma
[2] Oklahoma Department of Career and Technology Education, Technology Center Services Division
[3] Oklahoma Department of Career and Technology Education, Information Management Division
[4] Oklahoma Department of Education
[5] Technology Center

GREEN COUNTRY TECHNOLOGY CENTER PROFILE

BUSINESS AND INDUSTRY SERVICES TRAINING [3]

Business and Industry Services Course Statistics		
Program Type (FY 11)	**Number of Classes**	**Hours of Training**
Adult and Career Development	115	4,339
Industry Specific Training	165	761
Training for Industry Programs	0	0
Total All Programs	280	5,100
Total Adjunct Instructors:	35	
Total Businesses & Industries Served:	54	

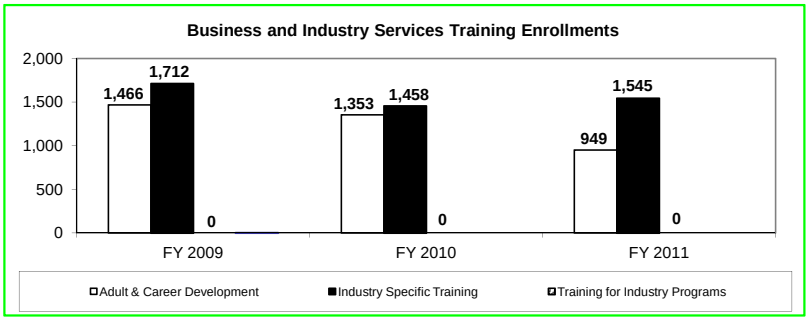

FULL-TIME PROGRAMS AND CAREER MAJORS (FY 11) [3]

Instructors (FY 11) [2]	
Career Major Instructors	12
National Board Certified Instructors	1
Average Annual Salary for Instructors (base salary):	
10 month contract:	$45,724
11 month contract:	n/a
12 month contract:	$54,068

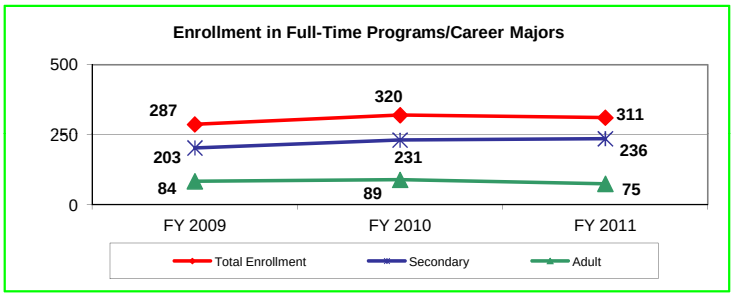

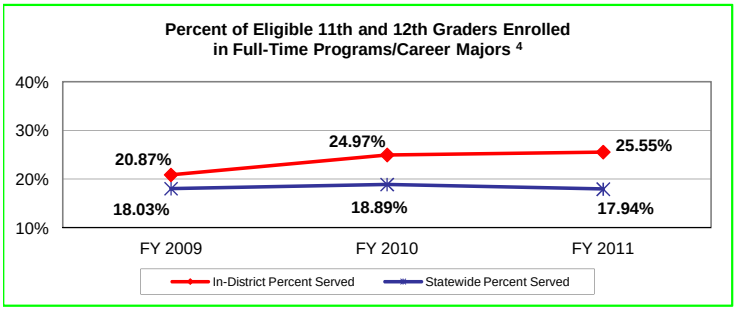

Career Major Outcomes - Completion/Retention FY 11[3]			
Technology Center			
Completion Status:	**Secondary**	**Adult**	**All Students**
Retained/Completers	81%	79%	80%
Transfers	13%	5%	11%
Leavers	7%	15%	9%
Statewide			
	Secondary	**Adult**	**All Students**
Retained/Completers	83%	87%	85%
Transfers	12%	3%	8%
Leavers	5%	10%	7%

Career Major Outcomes - Placement FY 11[3]			
Technology Center			
Placement Status:	**Secondary**	**Adult**	**All Students**
Total Positive Placement	89%	100%	92%
Military	3%	2%	3%
Employed Related	11%	80%	29%
Employed Not Related	1%	7%	3%
Continuing Education	75%	10%	58%
Unemployed Seeking	11%	0%	8%
Not in Labor Force	0%	0%	0%
Statewide			
Placement Status:	**Secondary**	**Adult**	**All Students**
Total Positive Placement	95%	89%	92%
Military	3%	1%	2%
Employed Related	25%	62%	42%
Employed Not Related	5%	8%	7%
Continuing Education	61%	18%	41%
Unemployed Seeking	3%	6%	5%
Not in Labor Force	1%	5%	3%

PROJECTS AND UNIQUE ATTRIBUTES [5]

Green Country Technology Center (GCTC) offers full-time educational opportunities in Licensed Practical Nursing, Health Careers Certification, Pre-Nursing, Carpentry, CNC Manufacturing, Digital Media/Multimedia, Interactive Media, Boot Making, Saddle Making, Mechanical Trades, Architectural Drafting and Design, Mechanical Drafting and Design, and Sports Medicine/Physical Therapy Aide. In an effort to better impact the surrounding community, GCTC is constructing a new Automotive Services facility to offer expanded educational opportunities to area communities.

GCTC offers adult education programs in short-term classes day and night and will offer specialized classes when requested. GCTC also supports programs for business and industry through specialized training and safety classes.

Secondary students in the technology center district who attend a public or home school attend tuition free and can participate in the Cooperative Alliance allowing students to earn tuition free college credit while attending GCTC.

GCTC offers the only accredited Boot Making and Saddle Making classes in the United States.

Definitions of all terms can be found in the glossary at the beginning of this document.

Data provided by the following sources:

[1] *Office of Accountability, State of Oklahoma*

[2] *Oklahoma Department of Career and Technology Education, Technology Center Services Division*

[3] *Oklahoma Department of Career and Technology Education, Information Management Division*

[4] *Oklahoma Department of Education*

[5] *Technology Center*